

Available online at https://ijmras.com/

INTERNATIONAL JOURNAL OF MULTIDISCIPLINARY RESEARCH AND STUDIES ISSN: 2640 7272 Volume:03; Issue:08 (2020) Page no.-13/13

TOWARDS VISUALIZATION AND REMOTE ROBOT CONTROL



Indu Kumari

M.Phil., Roll No. :150126; Session: 2015-16 University Department of COMPUTER SCIENCE, B.R.A. Bihar University, Muzaffarpur, India. E-mail: qugindu@gmail.com.

ABSTRACT

We have been researching new technologies for Telerobotic Satellite Tv For Pc Servicing for more than ten years in order to expand, investigate and test them. A full-size percentage of our work is targeting a critical step of on-orbit refueling, which involves the removal of a portion requiring a number of mitigation techniques. In addition, we took into account the planning of the direction of the robot in its controlled area with the intention of changing the entire game needed for gear changes and satellite refueling. Furthermore, corporations must use machinery to its full potential while

employing the least number of human possible beings according to the fundamentals of the modern-day financial system. As a result, fewer workers who often perform other, more difficult tasks deserve the supervision of industrial methods and equipment. Remote support engineers can also now monitor Fleet merchandise stacks. As a result, a major issue of such large information programs is good visualization and user emphasis. No matter the latest age improvements, working with big information still demands human interaction (consisting of judgment, negotiation, and logical reasoning).

KEYWORDS: Towards, Remote, Robot, Negotiation, Logical Reasoning, Telerobotic Satellite.

INTRODUCTION

We investigate ways to implement remote semi-independent teleoperation to bring large human talents into space for servicing, meeting and security. But, in destiny, it can also refer to robots operating on the surface of another planet, while people continue to travel around that planet in spacecraft. In short, instead of minutes or tens of minutes, we search for examples where interactions between humans and robots take place over several seconds or tens of seconds. Telepresence and teleoperation are possible, albeit difficult, under these circumstances, and they serve as suggestions for several studies. We have been researching new technologies for Telerobotic Satellite Tv For Pc Servicing for more than ten years in order to expand, investigate and test them. A full-size percentage of our work is targeting a critical step of on-orbit refueling, which involves the removal of a portion requiring a number of mitigation techniques. In addition, we took into account the planning of the direction of the robot in its controlled area with the intention of changing the entire game needed for gear changes and satellite refueling. The fashions described here can aid teleoperation, beautify the operator's identification and visualization of scenarios, and interpret sensor feedback to identify capability challenge disasters or transform models. The design can be expanded to include additional programs, including in-field activities.

Due to the examples of top-notch technological push and operational framework in business guidance, the Enterprise 4.0 pace is progressing rapidly in recent years. If you want to reveal and/or perform business objects remotely via the prevailing community infrastructure, business devices are changing with sensing, detection, processing, conversation, analytical, and networking capabilities, as the Industrial Internet expansion takes place. But, this variation requires more help from people who, in the past, solved problems on the website, but now do it remotely from their workplace, based on sensor data provided on distant links. need to be completed., This organization also includes remote assist engineers, sometimes called remote specialists. They often get years of enjoyment from diagnosing and solving customer problems on online websites. His activity now calls upon him to face the same challenge through connecting with a fleet of customers on the net. Working this way results in manifold greater efficiency, accuracy and financial benefits as less time is spent in locating and resolving

problems. Programs should be designed for remote carriers to allow remote support engineers to remotely connect to industrial fleets and use technology for quick, efficient human or automated information mining, evaluation, and analysis.

Furthermore, corporations must use machinery to its full potential while employing the least number of human beings possible according to the fundamentals of the modern-day financial system. As a result, fewer workers who often perform other, more difficult tasks deserve the supervision of industrial methods and equipment. Remote support engineers can also now monitor Fleet merchandise stacks. As a result, a major issue of such large information programs is good visualization and user emphasis. No matter the latest age improvements, working with big information still demands human interaction (consisting of judgment, negotiation, and logical reasoning). That is why one of the most important study issues is related to the problems of visualization. Broad datasets, or datasets with lots of features, and long datasets, or datasets with a greater number of information records that can be saved, are the 2 primary problems with volumetric statistics visualization. These are exceptionally relevant for big data visualization of business (e.g., look at assigned tasks), which often deal with scaling fleets through large datasets, with large numbers of data for each fleet asset. There are supply parameters. By helping establish a potential solution for green commercial fleet visualization that enables remote assist engineers to interactively look at fleet records, we contribute to the field of industrial mass records visualization in this paper.

The prototype has been evaluated, and early feedback highlights the benefits of this type of visual record show, including the ability to condense large amounts of robotic data and make it easier to use in daily activities. The rest of the report is structured as follows. Related paintings are included in Phase II. An evaluation of commercial robotic systems, their difficulties and remote discipline service capabilities is presented in Section III. Remote help engineer requirements in remote carrier systems are found in section IV. Record working with a remote support engineer is described in section V. A basic summary of the suggested measures is presented in Section VI. Information on evaluation is in Section VIII. A summary of the study is given and a direction for future work is given in section IX.

INDUSTRIAL ROBOT STRUCTURES

Robots are extensively used in manufacturing systems in a wide variety of contemporary sectors to promote the effectiveness, productivity, high-quality, and safety of industrial operations. Robots these days are considered as complex distributed structures.

Robot controllers use a twin-mid architecture, which means that information transfer and motion control are handled by a specialized CPU. Robots can "see and feel" their way around with embedded sensors, which enables them to perform in a safe and humane manner. The ability to remotely manifest and operate a robot is made feasible through the presence of both actuators and sensors. In industrial robotic systems, there are a host of viable faults that need to be looked for and fixed, including interaction issues and mechanical and electrical issues. For many years the tracking and protection of robots on the work web page has been accomplished right there. Many of them can now be viewed, analyzed and treated remotely thanks to embedded sensors and Wi-Fi connectivity; For example, take a look at the structures now described in the marketplace gadgets such as the ABB My Robotic System1 or Next to the real-time statistics, forecasting and health control strategies can be used to predict whether a robot may enjoy problems in the near future. Through performing preventive maintenance, or anticipating and fixing a problem before it gets worse, a remote support engineer can help you deal with unexpected downtime and crush uncertainty in robotic systems. Thanks to forecasting capabilities that maximize robotic uptime in the long run, robots can be dealt with cost-effectively with periodic upgrades. Four major robot states can be identified from the perspective of a remote assistant engineer:

- Robots are expected to be terrifying in the near future; While this has been working smoothly so far, there may be a problem. The remote assistance technician must study the specifics of this type of robot to determine what may be the cause of the difficulty.
- Robotics was a concern, but not now; It was getting difficult in the recent past, but today it is working without any hitch. In some cases, doing nothing can solve the problem. But, this does not mean that this issue should be abandoned. The remote support technician should verify that the problem was easily identified and resolved properly.
- Robot is working well; it is no problem. A remote guide engineer usually has little interest in such robots.

When a remote support engineer discovers a malfunctioning robot, he has options: both name the customer and request an inspection, or take proactive action by remotely investigating the problem and, if necessary, send a field technician to restore it. Distant checking is done through examining the patterns of the robot's real-time statistics, comparing those trends to those of nearby robots, etc. In this study, we focused on the difficulty of overheated robots (i.e., overheating of the robot controller's motherboard), which arises from technical malfunctions, environmental problems such as dusty or cold conditions, faulty fans, and many others. Overheating can also cause the robot to misbehave, shut down completely, or even catch fire. But, this is a completely unusual phenomenon. For example, out of thousands of robots, a few hundred may overheat.

PROPOSED FLEET VISUALIZATION METHOD

This is accomplished for two reasons: 1st, to make maximum use of the available screen space to supply a sufficient amount of information, and 2d, due to the previously mentioned hierarchical structure of the data. We developed the following visualization rules based on customer needs:

- Creepy robot customers are displayed in an enhanced and specified form within the center of the UI.
- Customers with overheated robots are displayed in medium length and are able to make corrections on request via mouse touch.
- Just like the fish-eye lens effect, the customers with the creepy robot stand out from the customers located within the periphery.

•

RESEARCH METHODOLOGY

Structured light 3D scanning

One of the first techniques of laptop vision is the use of light based for 3-D scanning. There have been major developments in the speed, accuracy and resolution of reconstruction since the original test. Those methods can be broadly classified as discrete and continuous coding structures. Salvi et al. The survey is suggested for a thorough evaluation of structured lighting strategies. Hybrid strategies that combine benign and techniques based on photometric stereo have also been proposed.

A method of computing the geometry of the Lambertian scene has been put forward using the second leap light shipping matrix. , Techniques for retrieving depth using projector defocus were given by Gupta under the results of indirect lighting. Contrasts are used by Chandra Kerr to eliminate the bas-relief ambiguity seen in shape-to-shading techniques. High-frequency lights are employed as a picture texture that is irreplaceable to indirect lighting fixtures within Holroyd's vibrant Multiview stereo approach. In a structured lighting union, Park controls the camera or scene to reduce errors added by oblique lighting. A special case of dependent light

triangulation using Harman uses a transfer projector. This method's depth measurement, which is the frequency of the intensity profile at each pixel, is unaffected by means of indirect light fixtures. In this study, we are aware of a building-based light system that can be used in various scenarios and only requires a projector and a digital camera with no modifications.

Scanning when using oblique light. All of these methods depend on eliminating or reducing the slant problem, yet the use of traditional strategies on the closing direct aspect. Vibrant lighting has additionally been used to reconstruct apparent objects and to assess the density distribution of volumetric media. The use of light striping, are also strategies for 3-D scanning, as well as volumetric material gifting. Volumetric scattering cannot be dealt with through our techniques. This effort characterizes the reconstruction of opaque and clear surfaces of complex shape. Instead of focusing on the codification method the classification of current sample projection methods has been proven, a fundamental contrast has been made with respect to the discrete or non-stop individual of the sample. A digital profile with same value for different area is displayed with the help of same code word using discrete pattern. The density of the reconstructed object is usually determined by the scale of the region. Furthermore, the continuous pattern has a smooth profile that guarantees dense reconstruction by giving each pixel inside the non-periodicity region a different code word. With regard to spatial, temporal and frequency multiplexing, a submit-hoc subclass is performed. The right-hand column displays the values of several underlying characteristics shared by all designs.

"TOWARDS VISUALIZATION AND REMOTE ROBOT CONTROL"

Discrete Spatial multiplexing De Bruijn	Boyer Salvi Monks Pages	1987 1998 1992 2004	1 1 1 1	1 1 1 1	1 1 1	C C C C	A A A A	Y Y Y Y	N Y N N
Non formal	Forster Fechteler Tehrani Maruyama Kawaski Ito Koninckx	2007 2008 2008 1993 2008 1995 2006	1 1 1 1 1 1 1	1 1 1 2 1 1	1 1 2 2 2 2	C C B C G C	A A A A A P	Y Y N N N Y	N N Y Y Y Y
M-array	Griffin Morano Pages Albitar	1992 1998 2006 2007	1 1 1 1	1 1 1 1	2 2 2 2	C C B	A A A	Y Y Y N	Y Y N Y
Time multiplexing Binary codes	Posdamer Ishii Sun	1982 2007 2006	> 2 > 2 > 2 > 2	1 1 2	1 1 1	B B B	A A A	N N Y	Y N Y
N-ary codes Shifting codes	Caspi Zhang Sansoni Guhring	1998 2002 2000 2001	> 2 > 2 > 2 > 2 > 2 > 2	1 1 1	1 1 1	C C G G	A A A A	N Y Y Y	N N Y Y
Continuous Single phase Shifting (SPS)	Sriniv <mark>asan</mark> Ono Wust Guan	1985 2004 1991 2004	> 2 > 2 1 1	1 1 1	1 1 1 1	G G C G	Р Р Р	Y Y Y Y	Y Y N Y
Multiple phase Shifting (MPS)	Gushov Pribanić	1991 2009	> 2 > 2	1 1	1 1	G G	A A	Y Y	Y Y
Frequency multiplexing Single coding frequency	Takeda Cobelli Su Hu Chen Yue Chen Berryman Geryman Gedisat Zhang Lin Huang Jia Wu	1983 2009 1990 2007 2006 2008 2008 2008 2008 2008 2008 2005 2007 2005	1 1 2 1 1 1 2 1 1 2 2 2 1	1 1 2 1 1 1 1 1 1 1 1 1 1 1 1	1 1 1 1 1 1 1 1 1 1 1 1 1	G G G G C C G G G G G G G G G G G G G G	P P P P P P P P P P P P P	Y Y Y Y Y Y Y Y Y Y Y	Y Y Y Y Y Y Y Y Y Y Y Y
Spatial multiplexing Grading	Carrihill Tajima	1985 1990	1 1 Shots	1 1 Cameras	1 1 Axis	G C Pixel depth	A A Coding strategy	Y Y Subpixel acc.	N N Color

Figure 1 1Classification of existing structured lighting techniques.

This parameter assesses whether the features are recognized with an appreciation of sub-pixel precision, which improves the reconstruction results (fixed or not). 7) Color: This factor affects whether the method can deal with colored (yes or no) cases.

However, observed mild mainly established mild scanning techniques suffer from one major drawback: light pattern projection creates an interfering signal, which can be unpleasant on some occasions. This confronts the danger of loss or contamination of colorimetric and textural data of the illuminated surface, inconsistent optical floats, and the addition of objectionable, even risky (consider the potential of laser sources, slides) measurements provides a way for light projectors, etc.) In addition, certain inspection structures that operate in outdoor or partially outdoor placements must be concealed and free from hazards. Structures of sensitive quarter monitoring, collision detection on some automobiles, environmental popularization systems.

A CCD digital camera is used to capture the picture due to its spectral sensitivity between 300 nm and 1100 nm (infrared cameras are not always important). This method is often employed in 3-D scanning, robot navigation, and other programs. These days, Bowery, Davy and LeRasle used infrared structured light for airbag introduction and 3-D believability. He also compared stereovision with based light and came to the belief that stereoscopy at the same time gives exceptionally high dependability, yet it is miles apart. Computationally time-intensive, while light dependent provides a good middle ground between accuracy and speed.

whether or not the interpolated frequency processes the significant illicer frequency (from Hz) or not

	Light Source	Camera	Additional Requirement
	Only one light source is	One CCD camera or,	
IRSL	needed: laser beam,	eventually, one infrared	None
	diffracted laser beam.	camera.	
ISL	One video-projector is needed.	Two CCD cameras are needed.	None
FSL	Only one light source is needed: laser beam, differented laser beam or video projector	One CCD camera or, eventually, one infrared	One IR filter.
	diffracted laser beam or video-projector.	camera.	

Table 1: Equipment Requirement

Only infrared based mild is allowed to skip from light supply to filtered dependent mild. A laser supply or a video projector can be used for the mission to light the sample. By way of acting as a high-skip clear out, an IR clear out located on the front of the light supply allows "cancellation" of light at 750 nm, 800 nm, 850 nm, and so on. The 3-invisibility dependent light scanning strategies can be compared in Table 1 depending on the system desired as a whole.

DATA ANALYSIS

In the past, some technical systems that could be managed through trained operators eventually emerged as semi-computerized or fully automated. In the example of welding, where automated welding equipment was in use for many years, this is honestly the scenario. Those automated systems are basically seen within the trade sector, where weld parameters may also need to be strictly regulated (such as weld type, painting grinding function, environmental conditions, and many others.). Welders with advanced capabilities wanted in positions that vary. As an end result, a welding robot may be able to intelligently adapt to different welding iobs . This shift from manual to monitored operation will likely require new welder cognitive and physical work demands. Adopting an effective, person-centered layout in new presentations may be one of the greatest methods for overcoming workload challenges in Destiny. In this chapter, we provide a unique Hybrid-fact Display (HRD) gadget that, through the use of appropriate three-D and spatial cues, will allow the welder to view the distant welding process in near real time (Figure 2). , It is put together for sensing and visualizing using hardware that is readily available. We particularly highlighted an augmented show that used a projector to overlay a video image shot on a 3-D version of the actual weld floor. We have adopted this strategy due to the fact that human elements selection, ergonomics and value studies have shown that traditional planar presentations have shortcomings when it comes to allowing navigation and teleoperation activities. Due to misalignment between the operator's reference and the presented image, lack of visual reference, and insufficient depth cues, user overall performance often decreases. equipped operators,

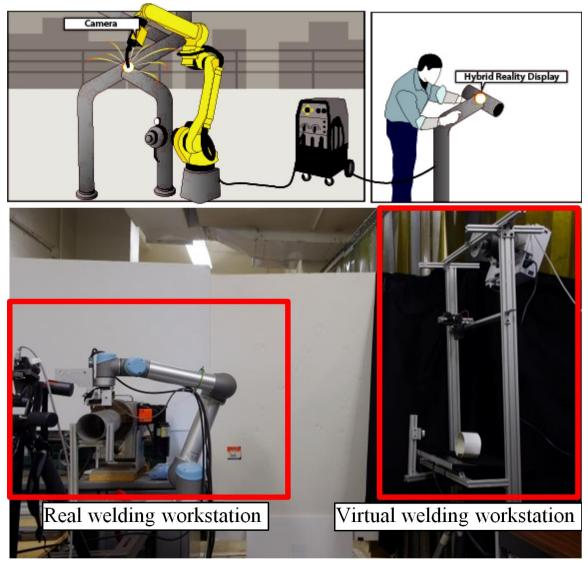


Figure 2: Virtualized Welding

Consequently, we argue that enhancing cognitive measures that impact operators' competency and long-term well-being should be a fundamental objective of visual laptop design for expertise in immediate operator overall performance. The present study discusses our system design and calibration techniques in detail. Additionally, a user overall performance test was finished to assess any potential overall performance. Consistent with the findings, the use of a hybrid reality device immediately improves user productivity and workload compared to using a traditional planar display showing work items from a shared digital camera role.

DEVICE PLATFORM

It houses both the robot management tools and the system for accumulating visual facts. On the other hand, the digital welding computing device (Fig. 4.4) focuses on drawing the painting piece. The network acts as a bridge for the data connection of two workstations.

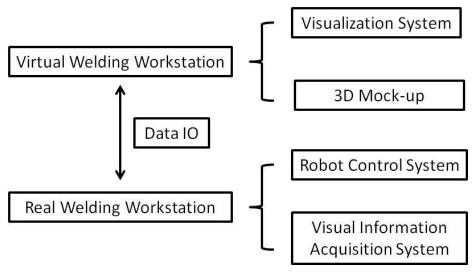


Figure 3 General structure

REAL WELDING WORKSTATION

While welding is taking place, the side view camera, as it is called, sets the video display workpiece. When the visible data captured by the near view digicam is displayed inside the digital welding laptop, a more practical visualization experience is brought about as the view angle of the camera is set in comparison to that of the human welder. An extraordinary camera is definitely located. The Global Vision camera, as is often believed, gives a detailed picture of the operating environment. It gives more context to the neighborhood. Worldwide view camera videos are primarily used to assess usability.




Figure 4: Overview of the actual welding workstation.

CONCLUSION

Within the scope of this dissertation, some topics related to telerobotic were investigated by us. At some stage of tele-operation, we perform authentic methods using multiple mixed truth techniques. In applications including remote welding, to which our methods are applicable, encouraging results show the efficacy of the algorithms we developed. During tele-presence, display a revolutionary picture enhancement method to effectively evoke a view of the normal body that was obtained using a digital camera via a see-through display. By comparing our technique with a conventional denoising set of bilateral filters and rules, we were able to demonstrate that our set of rules was able to simultaneously reduce noise as well as better preserve element photo information.

REFERENCES

- Carlo Tomasi and Roberto Manducci. Bilateral filtering for gray and color images. In Computer Vision, 1998. Sixth International Conference on., pages 839-846. IEEE, 1998.
- Ivan W. Selesnick and K. Yong Lee. Video denoising using 2d and 3d dual-tree complex wavelet transforms. In Optical Science and Technology, SPIE 48th Annual Meeting, pages 607–618. International Society for Optics and Photonics, 2003.
- 3) National Robotics Initiative Report. http://www.nsf.gov/pubs/2014/nsf14500/nsf14500.htm , 2014.
- 4) Takeo Kanade, Peter Rander, and PJ Narayanan. Virtual Reality: Creation of virtual worlds from real scenes. IEEE Multimedia, 4(1):34–47, 1997.
- Peter M Will and Keith S Pennington. Grid coding: A preprocessing technique for robots and machine vision. Artificial Intelligence, 2(3):319–329, 1972.
- Michihiko Mimou, Takeo Kanade, and Toshiyuki Sakai. A method of time-coded parallel planes of light for depth measurement. IEEE Transactions (1976–1990), 64(8):521–528, 1981.

- JL Posdamer and MD Altschuler. Surface measurement by a space-encoded projected beam system. Computer Graphics and Image Processing, 18(1):1–17, 1982.
- Eli Horn and Nahum Kiriyati. Toward optimal structured light patterns. Image and Vision Computing, 17(2):87–97, 1999.
- Joaquim Salvi, Sergio Fernandez, Tomislav Pribanic and Javier Lado. A state of the art in structured light patterns for surface profilometry. Pattern Recognition, 43(8):2666– 2680, 2010.
- 10) Diego Nehab, Szymon Rusinkiewicz, James Davis and Ravi Ramamurthy. Efficiently combining positions and normals for accurate 3D geometry. ACM Transactions on Graphics (TOG), 24(3):536–543, 2005.